



Mediterranean Marine Science

Vol 14, No 3 (2013)

Vol 14, No 3 (2013) special issue



On the presence of the Mediterranean endemic Microdeutopus sporadhi Myers, 1969 (Crustacea: Amphipoda: Aoridae) in the Gulf of Naples (Italy) with a review on its distribution and ecology

M. B. SCIPIONE

doi: 10.12681/mms.650

To cite this article:

SCIPIONE, M. B. (2013). On the presence of the Mediterranean endemic Microdeutopus sporadhi Myers, 1969 (Crustacea: Amphipoda: Aoridae) in the Gulf of Naples (Italy) with a review on its distribution and ecology. *Mediterranean Marine Science*, *14*(3), 56–63. https://doi.org/10.12681/mms.650

Mediterranean Marine Science Indexed in WoS (Web of Science, ISI Thomson) and SCOPUS The journal is available on line at http://www.medit-mar-sc.net DOI: http://dx.doi.org/10.12681/mms.650

This work was presented at the "10th Colloquium Crustacea Decapoda Mediterranea", held together with the "Summer Meeting of The Crustacean Society" in Athens, 3-7 June 2012.

On the presence of the Mediterranean endemic *Microdeutopus sporadhi* Myers, 1969 (Crustacea: Amphipoda: Aoridae) in the Gulf of Naples (Italy) with a review on its distribution and ecology

M.B. SCIPIONE

Stazione Zoologica Anton Dohrn di Napoli, Functional and Evolutionary Ecology Laboratory, Villa Dohrn, Punta San Pietro, I - 80077 Ischia Porto, Napoli, Italy

Corresponding author: beatrice.scipione@szn.it

Handling Editor: Maria Thessalou-Legaki

Received: 31 August 2012; Accepted: 26 September 2013; Published on line: 15 November 2013

Abstract

Microdeutopus sporadhi (Crustacea: Amphipoda: Aoridae), an endemic species of the Mediterranean Sea, was described by Myers in 1969 on material collected from the Aegean Sea in a sheltered environment with high sedimentation rates. A check on the distribution and ecology of M. sporadhi showed that: – although not mentioned in the checklist of amphipods of the Italian seas, it was already found in the central Tyrrhenian Sea in 1983-84 and in the northern Adriatic Sea in 2002-03; – it was rarely found in the Mediterranean Sea, one of the most studied basins as concerns amphipod fauna; but notwithstanding the few records available, the wide ecological spectrum of this species was pointed out. This study, conducted off the Island of Ischia (Gulf of Naples, Italy), showed the presence of rich and well established populations through time, but only in a peculiar substratum (artificial collectors) and environment (low pH values). The species seems to be able to withstand harsh environmental conditions and probably to conceal itself through a cryptic behaviour, escaping traditional sampling methods. The role of rare or hidden species in bio-assessment should be re-evaluated.

Keywords: Crustacea Amphipoda, Microdeutopus sporadhi, biodiversity, checklists, Mediterranean Sea.

Introduction

Recent studies have focused on the threats for biodiversity in a changing environment (e.g. Coll *et al.*, 2010; Beermann & Franke, 2011; Hawkins & Firth, 2011). In this framework, the role of taxonomy and biological collections (e.g. Thomas, 1993; Godfray & Knapp, 2004; Ruffo & Krapp, 2005; Agnarsson & Kuntner, 2007; Costello *et al.*, 2010), with the compilation of checklists and their constant updating (Bellan-Santini & Costello, 2001; Ruffo, 2010), were re-evaluated, being at the base of ecological and monitoring studies (Coll *et al.*, 2010; Pyke & Ehrlich, 2010; and cited literature).

The crustacean amphipod *Microdeutopus sporadhi* Myers, 1969, an endemic species of the Mediterranean Sea, belonging to the family Aoridae, was described from the Island of Khios in the north-eastern Aegean Sea (Myers, 1969a).

The eleven species of the genus *Microdeutopus* known for the Mediterranean Sea (Ruffo, 1982-1998) are all recorded along the Italian coasts, with the exception of *Microdeutopus sporadhi*, as mentioned in the checklist of amphipod fauna of the Italian seas (Ruffo, 2010). The finding of this species in the coastal waters off the Island

of Ischia (Gulf of Naples, Italy), in the framework of a research programme focused on evaluating the impact of low pH values on benthic assemblages (e.g. Hall-Spencer *et al.*, 2008), stimulated a review of data available on its distribution and ecology in the Mediterranean Sea.

This study aimed at contributing to the update of available checklists and to knowledge of the ecology of rare or hidden species (Chapman, 1999), taking into account their underestimated role in bio-assessment (Cao *et al.*, 1998), in the still open debate about their meaning and importance (Chapman, 1999; Fontana *et al.*, 2008).

Materials and Methods

The amphipod material, object of this paper, was obtained from studies conducted at Castello Aragonese (40° 43.84 N, 13° 57.08 E), an area off the Island of Ischia (Gulf of Naples, Italy) characterized by a natural pH gradient which occurs parallel to both sides of the Castello rocky cliff (see Cigliano $et\ al.$, 2010), due to ${\rm CO}_2$ volcanic vents.

Invertebrate fauna was sampled at six stations, three on the north side (N1, N2, N3) and three on the south side (S1, S2, S3), adjacent to the rocky wall, along the

above mentioned gradient, in April-May 2008, September 2009, March and May 2010, by means of artificial collectors (8 cm diameter scouring pads) settled for one month (three replicates at each station, fixed to buoyed moorings, at about 1 m from the bottom and 2 m depth). Three further replicates were performed at stations N3 and S3 in May 2010. On both sides, st. 1 is characterized by normal pH values (N: 8.09 ± 0.03 ; S: 8.12 ± 0.01), st. 2 by intermediate values with high temporal fluctuations (N: 7.72 ± 0.12 ; S: 7.62 ± 0.14), and st. 3 by low values (N: 7.39 ± 0.10 ; S: 7.33 ± 0.13). For further details about the study site and the sampling design see Cigliano *et al.* (2010) and Ricevuto *et al.* (2012).

After the sorting of vagile fauna, crustacean amphipods were identified at species level and counted. The specimens of *Microdeutopus sporadhi* were separated into males, ovigerous females, females and juveniles, for each sample.

Results

In order to investigate available information about the presence of *Microdeutopus sporadhi* in the Mediterranean Sea, a check was performed on:

– the checklists available for different geographical areas of the Mediterranean Sea, in particular for the coasts of Italy (Ruffo, 2010), France (Dauvin & Bellan-Santini, 2002), Spain (García & Jaume, 1997-2008; De-la-Ossa-Carretero *et al.*, 2010), Algeria (Bakalem & Dauvin, 1995; Grimes *et al.*, 2009), Tunisia (Zakhama-Sraieb *et al.*, 2009), Libya (Ortiz & Petrescu, 2007), Israel (see Sorbe *et al.*, 2002), Turkey (Gözcelioğlu, 2002; Bakir & Çevirgen, 2010), Greece (Stefanidou & Voultsiadou-Koukoura, 1995; Koukouras, 2010), Rovinj (Croatia) and adjacent regions (Krapp-Schickel & Za-

vodnik, 1993-1996), besides the Sea of Marmara (Bakir, 2012), the Bosphorus (Balkis *et al.*, 2002), and the Black Sea (Sezgin & Katağan, 2007).

– papers dealing on ecology, zonation and geographical distribution of amphipods in the Mediterranean Sea, which was extensively studied under this point of view (see Ruffo, 1982-1998; Bellan-Santini & Ruffo, 2003).

The above mentioned research produced the following results, which are summarized, and listed according to time, in Table 1.

Microdeutopus sporadhi along the Italian coasts

Microdeutopus sporadhi, although not mentioned in the checklist of amphipod fauna of the Italian seas (Ruffo, 2010), had already been found along the Italian coasts. Two records are available (Fig. 1), in particular:

– In the central Tyrrhenian Sea, at Torvaldaliga (North of Civitavecchia harbour), an area under the influence of a power station, it was found in samples collected: - from March 1983 to February 1984, at a depth of 0.3 m, on a rocky sub-horizontal bottom colonized by photophylic algae; - in April and July 1983, at a depth of 4 m, on the seagrass *Posidonia oceanica* (L.) Delile, characterized by patchy distribution, among areas of dead 'matte' and rocky substratum with algae. No data were presented about the estimated abundances; although in this area *Microdeutopus* spp. (6 species identified on the males) in general were among the dominant taxa, mainly at 0.3 m in September (Taramelli & Venanzangeli, 1989-90).

In the northern Adriatic Sea, Gulf of Venice, off Chioggia, it was found in 2002-2003 at a depth of about 22-24 m, on rocky outcrops scattered on the sea bottom and emerging 2.5-3 m from the seabed, colonized by complex organogenic structures, like reefs, where the al-

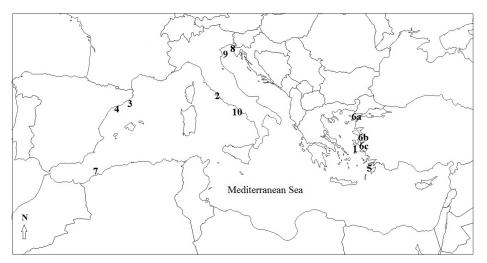


Fig. 1: Records of Microdeutopus sporadhi Myers, 1969 in the Mediterranean Sea (see Table 1). 1: Type locality: Emborios Bay, Island of Khios (Greece). 2: Torvaldaliga (Italy). 3: Blanes (Spain). 4: Creixell beach (Spain). 5: Datça (Turkey). 6a: Saros Körfezi (Turkey). 6b: Karaburun (Turkey). 6c: Çeşme (Ildir) (Turkey). 7: Gulf of Oran (Algeria). 8: Fiesa (Slovene). 9: Gulf of Venice (Italy). 10: Present study: Castello Aragonese, Island of Ischia (Italy).

Table 1. Records of *Microdeutopus sporadhi* in the Mediterranean Sea, listed according to time.

	Geographical Area	Locality	Date	Depth	Substratum	Reference
1.	North-eastern Aegean Sea	Type locality: Emborios Bay, Island of Khios, Greece	August 8-11th 1967	0-2 m	very high detritus accumulation on <i>Cystoseira</i> spp.	Myers, 1969a, b
2.	Central Tyrrhenian Sea	Torvaldaliga, North of Civitavecchia harbour, Italy	1983-1984	0.3 m; 4 m	algae and Posidonia oceanica	Taramelli & Venanzangeli, 1989-90
3.	Catalan-Balearic Sea	Blanes, north-eastern Spain	1984-1988	6-15 m	rocky bottoms with Mesophyllum lichenoides	Jimeno & Turon, 1995
4.	Catalan-Balearic Sea	Creixell beach, north-eastern Spain	1991-1992	0.5-3.5 m	sandy sediments of the surf zone	San Vicente & Sorbe, 1999
5.	South-eastern Aegean Sea	Datça, Turkey	June-July 1995	2-5 m	rocky bottoms with Padina pavonia	Kirkim et al., 2005a
6.	North-eastern Aegean Sea	Saros Körfezi, Karaburun, Çeşme (Ildir), Turkey	July-June 1995- 1996	Upper infralitt.	rocky bottoms	Kirkim <i>et al.</i> , 2005b; Bakir & Çevirgen, 2010
7.	Western Mediterranean	Gulf of Oran, Algeria	August 5th 1997	56 m	fine sand	Grimes et al., 2009
8.	Northern Adriatic Sea	Fiesa near Piran, Gulf of Trieste, Slovene	January 20th 2002	few cms	fine and coarse gravel, mainly boulders and some algae, in mediolittoral rocky pool	Fišer, 2002
9.	Northern Adriatic Sea	Off Chioggia, Gulf of Venice, Italy	August 2002-June 2003	20 m	rocky outcrops scattered on sea bottom, colonized by complex organogenic structures, like reefs	Casellato <i>et al.</i> , 2006 Casellato & Stefanon, 2008
10.	Central Tyrrhenian Sea	Castello Aragonese, Island of Ischia, Gulf of Naples, Italy	April 2008-June 2011	1.5-2 m	artificial substratum	Present investigation

gal component plays a minor role in comparison to other coralligenous habitats. These formations, called *tegnùe*, are a unique environment, a 'true oasis of biodiversity' for the northern Adriatic Sea, compared to the surrounding soft bottoms, and 'act as a trap for the rich content of dissolved and particulate organic matter, and suspended plankton' (Casellato et al., 2007). Among the several species found and not yet listed for Italian seas, *M. sporadhi* is the only Aoridae present in the few amphipod species (10) identified. No abundance data are available (Casellato et al., 2007; Casellato & Stefanon, 2008).

Microdeutopus sporadhi in the Mediterranean Sea

Microdeutopus sporadhi was described from material collected in the north-eastern Aegean Sea, at Emborios Bay (Island of Khios, Greece) (Fig. 1), on August 8th 1967 at a depth of about 0-2 m from among *Cystoseira* spp. with very high detritus accumulation (Myers, 1969a, b; Ruffo, 1982-1998). Six males were studied; the length reported for the holotype is 3.0 mm, for paratypes 2.8

3.2 mm (Myers, 1969a), and for female 3.2 mm (Ruffo, 1982-1998).

After its first finding, no other records of *M. spora-dhi* are available (Myers, 1973; Ruffo, 1982-1998) until 1983 for the central Tyrrhenian Sea, as mentioned above. After that, the species was found in the whole Mediterranean Sea (Fig. 1) as follows:

- In the Catalan-Balearic Sea, at Blanes, along the north-eastern coasts of Spain, it was identified, from 1984 to 1988, among the various substratum types studied on rocky bottoms, only, at a depth of 6-15 m, on *Mesophyllum lichenoides* (J. Ellis) Me. Lemoine, a red alga belonging to the family Corallinaceae, which is one of the main bio-constructors of coralligenous habitats. It was not mentioned among dominant species (Jimeno & Turon, 1995).
- In the Catalan-Balearic Sea, at Creixell beach, along the north-eastern coast of Spain, it was found in samples from January 1991 to January 1992, among the suprabenthos on sandy (fine sand) sediments of the surf zone, at a depth of 0.5-3.5 m, showing low densities and a low frequency throughout the year. The suprabenthic

community of the site has the features of an exposed and dissipative beach due to strong wave action. The environment is characterized by high instability and a great amount of plant detritus deposited on the bottom (San Vicente & Sorbe, 1999; Munilla & San Vicente, 2005).

- In the south-eastern Aegean Sea, at Datça, along the coasts of Turkey, it was found in June-July 1995 on rocky bottoms colonized by the photophylic alga *Padina pavonia* (L.) J.V. Lamouroux, at a depth of 2-5 m, with only two specimens. Notwithstanding that the study covered almost all the Turkish Aegean Sea coastline, including many sampling localities from North to South, it was found only at this site, which is characterized by the lowest species richness according to substratum heterogeneity and low algal covering (Kirkim *et al.*, 2005a).
- In the north-eastern Aegean Sea, at Saros Körfezi, Karaburun and Çeşme (Ildir), along the coasts of Turkey, it was found in July and June 1995-96, on rocky bottoms of the upper infralittoral (0-5 m depth). No abundance data are available (Kirkim *et al.*, 2005b; Bakir & Çevirgen, 2010).
- In the western Mediterranean, along the coasts of Algeria, in the Gulf of Oran, the species, not previously reported for this area (Bakalem & Dauvin, 1995), was found on August 5th 1997 on fine sand, at a depth of 56 m, with only one specimen (Grimes *et al.*, 2009).
- In the northern Adriatic Sea, at Fiesa near Piran (Gulf of Trieste, Slovene) it was found on January 20th 2002, in a mediolittoral rocky pool, generated at low tides, on very fine and coarse gravel, with mainly cobbles and boulders, and some algae, among which some *Cystoseira* thrown by waves. No abundance data are available (Fišer, 2002).

Present study

(Ischia, Italy).

On the whole, *Microdeutopus sporadhi* was present in 19 of the 77 samples examined, collected from 2008 to 2010, with a total of 197 individuals (57 males, 38 ovigerous females, 35 females, 67 juveniles), which ac-

counted for 6.0 % of the whole amphipod assemblages studied and 32.1 % of the family Aoridae. It was present only at stations S2 (27 ind.) and S3 (170 ind.), on the south side. In particular, at station S3, it was among the dominant species, accounting for 28.6 % of amphipods and 85.9 % of Aoridae, and showed the highest abundances of males and ovigerous females, and juveniles, in May and September, respectively (Fig. 2). The adult specimens reached the length of 4.0 mm (males) - 4.2 mm (ovigerous females).

The family Aoridae, which accounted, on the whole, for 18.8 % of the individuals of the studied amphipod assemblages, was also represented by the congeneric species *Microdeutopus chelifer* (Bate, 1862) (82 indiv.) and *M. obtusatus* Myers, 1973 (90 indiv.), as well as *Lembos websteri* Bate, 1857 (189 indiv.), and few individuals (8) of *Leptocheirus guttatus* (Grube, 1864), *L. pectinatus* (Norman, 1869), *L. pilosus* Zaddach, 1844 (Table 2).

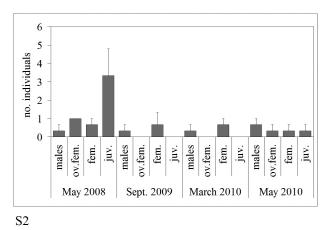
Furthermore, qualitative samples collected using the same method, showed the presence of the species (5 males and 3 ovigerous females) in June 2011 also.

M. sporadhi was absent on the adjacent natural substrata, in quantitative samples collected at the same stations, using an airlift suction sampler, in 2008 on the rocky wall (pers. obs.; Kroeker *et al.*, 2011) and in 2011 in *Posidonia oceanica* meadows (pers. obs.; Scipione & Garrard, 2013).

Discussion

S3

The review of *Microdeutopus sporadhi* distribution in the Mediterranean Sea, a widely studied basin as regards its biodiversity (Coll *et al.*, 2010) and amphipod fauna in particular (see e.g. Ruffo, 1982-1998), showed its rarity. But, notwithstanding the scanty reports available, these pointed out the wide ecological spectrum of this species. In fact, although *M. sporadhi* was considered well adapt-



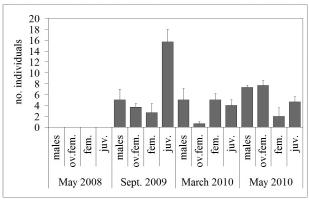


Fig. 2: Mean values (± SE) of number of individuals, belonging to males, ovigerous females, females, juveniles, of *Microdeuto*pus sporadhi, identified in April-May 2008, September 2009, March and May 2010, at stations S2 and S3, off Castello Aragonese

Table 2. Amphipod species belonging to the family Aoridae found at the studied stations (N1, N2, N3, S1, S2, S3) off Castello Aragonese (Ischia, Italy). The total number of individuals is given for each taxon, and for Aoridae and Amphipoda. n = number of samples. At stations N3 and S3, due to the presence of further replicates collected in May 2010, the total number of samples (n) and individuals are given in brackets.

	N1	N2	N3	S1	S2	S3	Total
	n = 12	n = 12	n = 12 (15)	n = 12	n = 12	n = 11 (14)	n = 71 (77)
Lembos websteri	2	18	7 (9)	82	70	7 (8)	186 (189)
Leptocheirus guttatus					1	(1)	1 (2)
Leptocheirus pectinatus		2	(1)				2 (3)
Leptocheirus pilosus	1		2				3
Microdeutopus chelifer	23	9	9 (25)	2	8	5 (15)	56 (82)
Microdeutopus obtusatus	6	40	33		7	4	90
Microdeutopus sporadhi					27	165 (170)	192 (197)
Microdeutopus ind.			(1)	23	7		30 (31)
Aoridae ind.	1	3			13		17
Aoridae	33	72	51 (71)	107	133	181 (198)	577 (614)
Amphipoda	582	379	357 (475)	647	585	538 (595)	3088 (3263)

ed to shallow waters with low hydrodynamics and high sedimentation rates only (Ruffo, 1982-1998), mainly due to its first finding in such an environment (Myers, 1969a, b), it is able to live in habitats subjected to different, and sometimes peculiar environmental conditions; for example, from the suprabenthos of exposed sandy sediments with high hydrodynamics and rocky pools of meso- and upper infra-littoral up to coralligenous habitats characterized by a sciaphylic environment, and to deeper sediments (see results). On the other hand, in the above mentioned so different environments, this species might find similar cryptic micro-habitats suitable for its ecological requirements (Chapman, 1999).

Furthermore, its rarity could be discussed, and should probably be considered as a hidden species or with a cryptic behaviour, not easily collected by traditional sampling methods (Lowman et al., 1996; Smith-Vaniz et al., 2006; Thomas & Krapp-Schickel, 2011). The present results contribute to supporting this hypothesis. In fact, at the study site, Castello Aragonese, M. sporadhi was represented by several specimens of males, mature females and juveniles, through time, showing the presence of rich and well established populations, with specimens reaching a greater body length compared to the holotype and paratypes (Myers, 1969a; Ruffo, 1982-1998), but these were found only in a peculiar substratum and environment. In fact, the species was present only on artificial collectors and not, for example, on the adjacent rocky bottoms and *Posidonia oceanica* meadows (pers. obs.), and the highest abundances were reached in correspondence with the lowest pH values recorded along the studied natural gradient.

Cryptic lifestyle, which may be expressed morpho-

logically and behaviourally (e.g. Hoeksema *et al.*, 2009), is considered in a wide sense usual in amphipods, which are able to hide in different ways in substratum. A cryptic behaviour was observed and studied in habitats such as seagrasses (e.g. Stoner, 1980) and algae (Hay *et al.*, 1990 and cited literature), and in a more specialized way in endobiotic and/or commensal forms (e.g. Thiel, 1999; Enochs & Hockensmith, 2008) and in various tube-dwellers (Carter, 1982); sometimes it may generate co-evolutionary processes (Conran & Bradbury, 2007). In this study, the roughness and the large number of small cavities of the artificial collectors, which also act as a trap for suspended particulate organic matter, represent a good refuge and the ideal habitat for *Microdeutopus sporadhi* to conceal itself.

Recently, the impact of ocean acidification on marine flora and fauna, biodiversity and ecosystem processes represented the focus of many studies worldwide (e.g. Doney et al., 2009) and in the Mediterranean Sea (CIESM, 2008). Coastal areas, which are under the influence of natural CO, volcanic vents, represent natural laboratories that are perfect for improving the knowledge and giving new insight in this framework (e.g. Hall-Spencer et al., 2008). According to studies carried out at Castello Aragonese (Ischia), different responses were observed in benthic invertebrate assemblages and taxa, and amphipods appear to be among the more tolerant to variable and low pH conditions (Cigliano et al., 2010; Kroeker et al., 2011; Ricevuto et al., 2012). However, previous studies suggest that the impact on amphipods may vary according to many factors, such as the degree of water acidification, size and developmental stage (Conlan, 1994), time of exposure with possible changes

in organism physiology (Hauton *et al.*, 2009). *Microdeutopus sporadhi*, in the studied environment, was not affected by CO₂ volcanic vents, and appeared to be tolerant, well adapted or even favour the lowest pH values recorded, coupled with lower hydrodynamics (pers. obs.) at the south side of the Castello.

In the Mediterranean Sea, *Microdeutopus sporadhi* apparently shows a patchy distribution (Chapman, 1999), with the highest number of records in the eastern Aegean Sea, possibly in relation to its first finding in that geographical area. Probably, due to a possible cryptic behaviour, its ability to spread is less efficient (Thomas, 1993; Chapman, 1999), also in comparison to species characterized by the same life habits (epifaunal tube building). For example, the congeneric species *Microdeutopus obtusatus*, described only a few years later and at a close locality (Gulf of Izmir, Turkey, Myers, 1973), if compared to *M. sporadhi*, is more frequently recorded showing a wider distribution area (e.g. Ruffo, 1982-1998; Bellan-Santini & Ruffo, 2003; Ruffo, 2010).

However, amphipods are very sensitive to external disturbance (Conlan, 1994) and thus good bioindicators (Thomas, 1993); this species seems to be well adapted to harsh environmental conditions (good resilience) showing a behaviour pattern that probably maximizes its ability to conceal itself in micro-habitats (cryptic behaviour). 'Rare' species and organisms with a cryptic behaviour tend to be overlooked in biodiversity and ecological risk assessment studies (Smith-Vaniz *et al.*, 2006). Moreover, according to the results, their role should be re-evaluated (Cao *et al.*, 1998).

Acknowledgements

Grateful thanks are due to Maria Cristina Buia, Maria Cristina Gambi, Jason M. Hall-Spencer, Riccardo Rodolfo-Metalpa for planning the research programme on water-acidification effects, conducted by the "Benthic Ecology Group" (Ischia), and in particular to M.C. Gambi for designing the sampling of vagile fauna. Mariamichela Cigliano and Patrizia Messina contributed to sorting the samples of vagile fauna. Cene Fišer provided useful information about sampling location and substratum at the Istria Peninsula, and Wanda Plaitis carefully helped in checking the presence of the species along the Greek coasts. Rosanna Messina kindly revised the English text.

References

- Agnarsson, I., Kuntner, M., 2007. Taxonomy in a changing world: Seeking solutions for a science in crisis. *Systematic Biology*, 56 (3), 531-539.
- Bakalem, A., Dauvin, J.-C., 1995. Inventaire des Crustacés Amphipodes (Gammaridea, Caprellidea, Hyperiidea) des côtes d'Algérie: essai de synthèse. Mésogée, 54, 49-61.
- Bakir, K., 2012. Contributions to the knowledge of crustaceans on

- soft bottoms in the Sea of Marmara, with a checklist. *Crustaceana*, 85 (2), 219-236.
- Bakir, K., Çevirgen, F., 2010. İzmir Körfezi'nde Bulunan Krustase Türleri. Crustacean species of Izmir Bay. *Ege University Journal of Fisheries and Aquatic Sciences*, 27 (2), 79-90.
- Balkis, N., Albayrak, S., Balkis, H., 2002. Check-list of the Crustacea Fauna of the Bosphorus. *Turkish Journal of Marine Sciences*, 8 (3), 157-164.
- Beermann, J., Franke, H.-D., 2011. A supplement to the amphipod (Crustacea) species inventory of Helgoland (German Bight, North Sea): indication of rapid recent change. *Marine Biodiversity Records*, 4, e41. doi: 10.1017/S1755267211000388
- Bellan-Santini, D., Costello, M.J., 2001. Amphipoda. In: European Register of Marine Species: a check-list of the marine species in Europe and a bibliography of guides to their identification. Costello M.J., Emblow C.S. & White R. (Eds). Publications Scientifiques du Museum National d'Histoire Naturelle, Paris. Collection Patrimoines Naturels, 50, 295-308. (www.marbef.org/data/erms.php)
- Bellan-Santini, D., Ruffo, S., 2003. Biogeography of benthic marine Amphipods in Mediterranean Sea. *Biogeographia*, 24, 273-292.
- Cao, Y., Williams, D.D., Williams, N.E., 1998. How important are rare species in aquatic community ecology and bioassessment? *Limnology and Oceanography*, 43 (7), 1403-1409.
- Carter, J.W., 1982. Natural history observations on the gastropod shell-using amphipod *Photis conchicola* Alderman, 1936. *Journal of Crustacean Biology*, 2 (3), 328-341.
- Casellato, S., Stefanon, A., 2008. Coralligenous habitat in the northern Adriatic Sea: an overview. *Marine Ecology*, 29 (3), 321-341
- Casellato, S., Masiero, L., Sichirollo, E., Soresi, S., 2007. Hidden secrets of the Northern Adriatic: "Tegnúe", peculiar reefs. Central European Journal of Biology, 2 (1), 122-136.
- Chapman, M.G., 1999. Are there adequate data to assess how well theories of rarity apply to marine invertebrates? *Biodiversity and Conservation*, 8 (10), 1295-1318.
- CIESM, 2008. *Impacts of acidification on biological, chemical and physical systems in the Mediterranean and Black Seas*. CIESM Workshop Monographs, Monaco, 36, 124 pp.
- Cigliano, M., Gambi, M.C., Rodolfo-Metalpa, R., Patti, F.P., Hall-Spencer, J.M., 2010. Effects of ocean acidification on inverte-brate settlement at volcanic CO₂ vents. *Marine Biology*, 157 (11), 2489-2502.
- Coll, M., Piroddi, C., Steenbeek, J., Kaschner, K., Ben Rais Lasram, F. et al., 2010. The biodiversity of the Mediterranean Sea: Estimates, patterns, and threats. PLoS ONE, 5 (8), e11842. doi: 10.1371/journal.pone.0011842
- Conlan, K.E., 1994. Amphipod crustaceans and environmental disturbance: a review. *Journal of Natural History*, 28 (3), 519-554.
- Conran, J.G., Bradbury, J.H., 2007. Aspidistras, amphipods and Oz: Niche opportunism between strangers in a strange land. Plant Species Biology, 22 (1), 41-48.
- Costello, M.J., Coll, M., Danovaro, R., Halpin, P., Ojaveer, H. et al., 2010. A census of marine biodiversity knowledge, resources, and future challenges. PLoS ONE, 5 (8), e12110. doi: 10.1371/journal.pone.0012110
- Dauvin, J.-C., Bellan-Santini, D., 2002. Les Crustacés Amphipodes Gammaridea benthiques des côtes françaises metropolitaines: bilan des connaissances. *Crustaceana*, 75 (3-4), 299-340

- De-la-Ossa-Carretero, J.A., Dauvin, J.-C., Del-Pilar-Ruso, Y., Giménez-Casalduero, F., Sánchez-Lizaso, J.L., 2010. Inventory of benthic amphipods from fine sand community of the Iberian Peninsula east coast (Spain), western Mediterranean, with new records. *Marine Biodiversity Records*, 3, e119. doi: 10.1017/S1755267210001065
- Doney, S.C., Fabry, V.J., Feely, R.A., Kleypas, J.A., 2009. Ocean acidification: the other CO₂ problem. *Annual Review of Marine Science*, 1, 169-192.
- Enochs, I.C., Hockensmith, G., 2008. Effects of coral mortality on the community composition of cryptic metazoans associated with *Pocillopora damicornis*. p. 1368-1372. In: *Proceedings of the 11th International Coral Reef Symposium, 7-11 July 2008*, Session number 26. Ft. Lauderdale, Florida.
- Fišer, C., 2002. Prispevek k poznavanju postranic iz skupine Gammaridea (Amphipoda, Gammaridea) slovenske morske obale. A contribution to the knowledge of amphipods of the group Gammaridea (Amphipoda, Gammaridea) on the Slovene coast. *Natura Sloveniae*, 4 (1), 33-39.
- Fontana, G., Ugland, K.I., Gray, J.S., Willis, T.J., Abbiati, M., 2008. Influence of rare species on beta diversity estimates in marine benthic assemblages. *Journal of Experimental Marine Biology and Ecology*, 366 (1-2), 104-108.
- García, L., Jaume, D., 1997-2008. Fauna Ibérica. El reino animal en la península Ibérica y las islas Baleares. Amphipoda. Museo Nacional de Ciencias Naturales (CSIC), Spain, 11 pp. (www.Fauna-iberica.mncn.csic.es/faunaib/arthropoda/crustacea/amphipoda.php)
- Godfray, H.C.J., Knapp, S., 2004 (Eds.). *Taxonomy for the twenty-first century. Philosophical Transactions of the Royal Society London B*, 359 (1444), 559-739.
- Gözcelioğlu, B., 2002. *Türkiye tür Listeleri. Arthropoda*. Turkey, 10 pp. (www. biltek.tubitak.gov.tr/bilgipaket/canlilar/TR_tur listesi/liste arthropoda)
- Grimes, S., Dauvin, J.-C., Ruellet, T., 2009. New records of marine amphipod fauna (Crustacea: Peracarida) on the Algerian coast. *Marine Biodiversity Records*, 2, e134. doi: 10.1017/S1755267209990522
- Hall-Spencer, J.M., Rodolfo-Metalpa, R., Martin, S., Ransome, E., Fine, M. *et al.*, 2008. Volcanic carbon dioxide vents show ecosystem effects of ocean acidification. *Nature*, 454 (7200), 96-99.
- Hauton, C., Tyrrell, T., Williams, J., 2009. The subtle effects of sea water acidification on the amphipod *Gammarus locusta*. *Biogeosciences*, 6 (8), 1479-1489.
- Hawkins, S.J., Firth, L.B. (Eds.), 2011. Global change in marine ecosystems. *Journal of Experimental Marine Biology and Ecology*, 400 (1-2), 1-328.
- Hay, M.E., Duffy, J.E., Fenical, W., 1990. Host-plant specialization decreases predation on a marine amphipod: an herbivore in plant's clothing. *Ecology*, 71 (2), 733-743.
- Hoeksema, B.W., Tuti, Y., Suharsono, 2009. Cryptic marine biodiversity of Raja Ampat Islands. *Journal of Marine Research in Indonesia*, 34 (2), 97-100.
- Jimeno, A., Turon, X., 1995. Gammaridea and Caprellidea of the northeast coast of Spain: ecological distribution on different types of substrata. *Polskie Archiwum Hydrobiologii*, 42 (4), 495-516.
- Kirkim, F., Kocataş, A., Katağan, T., Sezgin, M., Ateş, A.S., 2005a. Crustacean biodiversity of *Padina pavonia* (L.) facies along the Aegean coasts of Turkey. *Turkish Journal of Zoology*, 29 (2), 159-166.

- Kirkim, F., Sezgin, M., Katağan, T., Kocataş, A., Ateş, A.S., 2005b. Türkiye'nin Ege Denizi kıyılarındaki kayalık kommunitelerin peracarid Crustacea faunası. Peracarid Crustacea Fauna of rocky communities in Turkish Aegean Sea coasts. Ege University Journal of Fisheries and Aquatic Sciences, 22 (1-2), 101-107.
- Koukouras, A., 2010. *Check-list of marine species from Greece*. Aristotle University of Thessaloniki. Assembled in the framework of the EU FP7 PESI project. (www.marinespecies.org)
- Krapp-Schickel, T., Zavodnik, D., 1993-1996. Amphipodology in the surroundings of Rovinj (Marine Institute of Istria, Croatia, N-Adriatic Sea) and adjacent regions. *Bollettino del Museo Civico di Storia Naturale di Verona*, 20, 453-465.
- Kroeker, K.J., Micheli, F., Gambi, M.C., Martz, T.R., 2011. Divergent ecosystem responses within a benthic marine community to ocean acidification. *Proceedings of the National Academy of Sciences of the United States of America*, 108 (35), 14515-14520.
- Lowman, M.D., Kitching, R.L., Carruthers, G., 1996. Arthropod sampling in Australian subtropical rain forests how accurate are some of the more common techniques? *Selbyana*, 17, 36-42.
- Munilla, T., San Vicente, C., 2005. Suprabenthic biodiversity of Catalan beaches (NW Mediterranean). *Acta Oecologica*, 27 (2), 81-91.
- Myers, A.A., 1969a. A revision of the amphipod genus *Microdeutopus* Costa (Gammaridea: Aoridae). *Bulletin of the British Museum of Natural History*, *Zoology*, 17 (4), 93-148.
- Myers, A.A., 1969b. The ecology and systematics of gammaridean Amphipoda of the Island of Khios. *Biologia Gallo-Hellenica*, 2 (1), 19-34.
- Myers, A.A., 1973. A new species of amphipod (*Microdeutopus obtusatus* sp. nov.) from the Aegean Sea. *Memorie del Museo Civico di Storia Naturale di Verona*, 20, 303-312.
- Ortiz, M., Petrescu, I., 2007. The marine Amphipoda (Crustacea: Gammaridea) of the Republic of Libya, Southeastern Mediterranean. *Travaux du Muséum National d'Histoire Naturelle* "Grigore Antipa", 50, 11-23.
- Pyke, G.H., Ehrlich, P.R., 2010. Biological collections and ecological/environmental research: a review, some observations and a look to the future. *Biological Reviews*, 85 (2), 247-266.
- Ricevuto, E., Lorenti, M., Patti, F.P., Scipione, M.B., Gambi, M.C., 2012. Temporal trends of benthic invertebrate settlement along a gradient of ocean acidification at natural CO₂ vents (Tyrrhenian Sea). *Biologia Marina Mediterranea*, 19 (1), 49-52.
- Ruffo, S., 1982-1998 (Ed.). The Amphipoda of the Mediterranean. Parts 1-2-3-4. Mémoires de l'Institut océanographique, Monaco, 13, I-XLIV, 1-959.
- Ruffo, S., 2010. Amphipoda. In: *Checklist of the Flora and Fauna in Italian seas, (Part II)*. Relini G. (Ed.). *Biologia Marina Mediterranea*, 17 (suppl. 1), 499-515.
- Ruffo, S., Krapp, T., 2005. Catalogue of the amphipod collection in the Museo Civico di Storia Naturale Verona (Crustacea, Malacostraca). *Museo Civico di Storia Naturale di Verona*, *Serie Cataloghi*, 3, 1-98.
- San Vicente, C., Sorbe, J.C., 1999. Spatio-temporal structure of the suprabenthic community from Creixell beach (western Mediterranean). *Acta Oecologica*, 20 (4), 377-389.
- Scipione, M.B., Garrard, S.L., 2013. Can low pH values affect amphipod assemblages in *Posidonia oceanica* meadows? p. 91. In: 15th International Colloquium on Amphipoda, 2-7 Septem-

- ber 2013, Szczawnica, Poland. Grabowski, M., Rachalewski, M., Konopacka, A. (Eds), Drukarnia Cyfrowa i Wydawnictwo "Piktor" s.c., Łódź, Poland.
- Sezgin, M., Katağan, T., 2007. An account of our knowledge of the amphipod fauna of the Black Sea. *Crustaceana*, 80 (1), 1-11.
- Smith-Vaniz, W.F., Jelks, H.L., Rocha, L.A., 2006. Relevance of cryptic fishes in biodiversity assessments: a case study at Buck Island Reef National Monument, St. Croix. *Bulletin of Marine Science*, 79 (1), 17-48.
- Sorbe, J.-C., Basin, A., Galil, B.S., 2002. Contribution to the knowledge of the Amphipoda (Crustacea) of the Mediterranean coast of Israel. *Israel Journal of Zoology*, 48 (2), 87-110.
- Stefanidou, D., Voultsiadou-Koukoura, E., 1995. An account of our knowledge of the amphipod fauna of the Aegean Sea. *Crustaceana*, 68 (5), 597-615.
- Stoner, A.W., 1980. Perception and choice of substratum by epifaunal amphipods associated with seagrasses. *Marine Ecology Progress Series*, 3, 105-111.

- Taramelli, E., Venanzangeli, L., 1989-1990. Benthic population in Torvaldaliga (Civitavecchia, Italy). Crustacea Amphipoda. *Oebalia*, 16 (N.S.), 49-67.
- Thiel, M., 1999. Host-use and population demographics of the ascidian-dwelling amphipod *Leucothoe spinicarpa*: indication for extended parental care and advanced social behaviour. *Journal of Natural History*, 33 (2), 193-206.
- Thomas, J.D., 1993. Biological monitoring and tropical biodiversity in marine environments: a critique with recommendations, and comments on the use of amphipods as bioindicators. *Journal of Natural History*, 27 (4), 795-806.
- Thomas, J.D., Krapp-Schickel, T., 2011. A new species of Leucothoid Amphipod, *Anamixis bananarama*, sp. n., from Shallow Coral Reefs in French Polynesia (Crustacea, Amphipoda, Leucothoidae). *ZooKeys*, 92, 1-8.
- Zakhama-Sraieb, R., Sghaier, Y.-R., Charfi-Cheikhrouha, F., 2009.
 Amphipod biodiversity of the Tunisian coasts: update and distributional ecology. *Marine Biodiversity Records*, 2, e155. doi: 10.1017/S1755267209990820.